

Protran®PR3800

Flush Diaphragm Pressure Transmitter



0-1 bang

- Easy clean flush membrane to prevent clogging
- Thick film sensor technology for long service life
- Pressure ranges to 40 bar
- Range of sanitary grade pressure fittings
- ATEX/IECEx option available (includes M1 for mining applications)











Description

The PR3800 series offer a range pressure transmitters with integrated or remote barrier seals for applications where direct media contact must be prevented.


Robustly constructed from stainless steel, this range of pressure transmitters incorporates the latest strain gauge technology together with a custom IC amplifier offering excellent stability and accuracy over a long service life. The range offers a stable and accurate output signal of 4-20 mA with options for 0-5 V and 0-10 V.


Typical applications include food processing, pharmaceutical, petrochemical, waste water and slurry handling. In these installations the process media may corrode the sensing diaphragm or clog the narrow pressure inlet on a standard


transmitter. The flush membrane can be easily cleaned for long term reliability and outstanding performance. For hygienic applications the PR3800 series provides a sanitary grade pressure fitting. Seals are available in a variety of forms and materials for a wide range of applications and can be directly attached to the proposed connection or remotely via stainless steel capillary. Pressure ranges available from 0-200 mbar to 0-40 bar.

An optional ATEX and IECEx approved versions of this range are available for explosion protection for flammable gases (zone 0), dusts (zone 20) and mining areas (group I MI).

Dimensions









Technical Data

Туре	PR3800	PR3801	PR3802	PR3820	PR3821	PR3822			
Sensor Technology:	Ceramic Thick Film or Isolated Piezoresistive Silicon								
Output Signal:	4-20 mA (2 wire)	0-5 V (4 wire)	0-10 V (4 wire)	4-20 mA (2 wire)	0-5 V (4 wire)	0-10 V (4 wire)			
Supply Voltage:	13 to 36 VDC	13-30 VDC	13-30 VDC	13 to 36 VDC	13-30 VDC	13-30 VDC			
Pressure Reference:	Gauge								
Protection of Supply Voltage:	Protected against supply voltage reversal up to 50 V								
Standard Pressure Ranges (bar):	0-1 bar Vac; 0-200mbar, 0-1 bar; 0-2.5 bar; 0-6 bar; 0-10 bar; 0-16 bar; 0-25 bar; 0-40 bar (other options available)								
Standard Pressure Ranges (psi):	0-30 in Hg; 0-1.5psi; 0-15 psi; 0-30 psi; 0-100psi; 0-150 psi; 0-200 psi; 0-300 psi; 0-600 psi (other options available)								
Overpressure Safety:	1.5x for all ranges								
Load Driving Capability:	4-20 mA: RL < [UB - 13 V] / 20 mA (e.g. with supply voltage (UB) of 36V, max. load (RL) is 1150 Ω)								
Accuracy NLHR:	≤ ±0.3 % of span BFSL								
Zero Offset and Span Tolerance:	$\pm 1.0\%$ FS at room temperature; $\pm 5\%$ FS (approx.) adjustment with easy access trimming potentiometers on amplified versions only								
Operating Ambient Temperature:	-20 °C to +85 °C (-4 °F to +185 °F)								
Operating Media Temperature:	-20 °C to +85 °C (-4 °F to +185 °F)								
Storage Temperature:	+5 °C to +40 °C (+41 °F to +104°F) Recommended Best Practice								
Temperature Effects:	$\pm 2.5\%$ FS total error band for -20°C to +70°C. Typical thermal zero and span coefficients $\pm 0.04\%$ FS/ °C								
ATEX/IECEx Approval Option (4-20mA version only):	Ex II 1 G Ex ia IIC T4 Ga (zone 0) Ex II 1 D Ex ia IIIC T135°C Da (zone 20) Ex I M 1 Ex ia I Ma (group 1 M1)								
ATEX/IECEx Safety Values:	$Ui = 28 V$ $Ii = 119 \text{mA}$ $Pi = 0.65 W$ $Li = 0.1 \mu\text{H}$ $Ci = 62 \text{nF}$ $Temperature Range = -20^{\circ}\text{C to } +70^{\circ}\text{C}$ $Max. \text{cable length} = 105 \text{m}$								
Electromagnetic Compatibility:	Emissions: EN61000-6-3; Immunity: EN61000-6-2; Certification: CE Marked								
Insulation Resistance: Response time 10-90 %:	> 100 MΩ @ 50 VDC Ranges < 6 bar 1mS; Ranges ≥ 6 bar 10 mS								
Wetted Parts:	Ranges <6		less steel and nitril			inless steel			
Pressure Media:	Ranges <6 bar: all fluids compatible with SAE 316L stainless steel and nitrile (NBR); Ranges ≥ 6 bar: all fluids compatible with SAE 316L stainless steel								
Pressure Connection:	Pipe clamp (Tri-cl		inless steel (Other			eel (Other options			
Pressure Connection:	Ranges ≥0-6 bar; Flush diaphragm SAE 316L stainless steel hygienic diaphragm seal; Ranges <6 bar: Semi-flush SAE 316L diaphragm seal								
Electrical Connection:	Mating socket EN175301-803 Form A (ex DIN43650) rated IP65 with PG9 cable entry (other options available)								
Net. Weight (Kg):	0.5 kg								

Protran ® PR3800 Flush DiaphragmPressure Transmitter



Order Matrix

Output	Wires	Туре	Electrical Connection/ Options	Pressure Range	Process Connection
4-20 mA	2	PR3800			
4-20 IIIA	2	PR3820			
0.F.V	4	PR3801			
0-5 V	4	PR3821			
0.101/	4	PR3802			
0-10 V	4	PR3822			
Electrical Connection/Options					
DIN EN175301 plug and socket			-		
Cable outlet 1m screened			А		
M12 connector			В		
Cable outlet 1m screened IP67 protection			С		
ATEX/ IECEx certified with DIN EN175301 plug and soc					
Pressure Range in bar					
0-1 bar vac				V001	
0-1 bar				0001	
0-2.5 bar				02.5	
0-10 bar				0010	
0-16 bar				0016	
0-25 bar				0025	
0-40 bar				0040	
Process Connection					
Pipe clamp (Tri-clover) 1.5" 316L Stainless steel (PR380		BG			
Pipe clamp (Tri-clover) 2" 316L Stainless steel (PR3800 only)					ВН
RJT 38mm female 316L Stainless steel (PR3820 only)					ВЈ
DIN11851 female 32mm Stainless steel (PR3820 only)					BR
SMS 40mm female 316 Stainless steel (PR3820 only)					BV

Order Number Example

PR3800-0010BG

For options not listed please contact the sales team

DISCLAIMER: ESI Technology Ltd operates a policy of continuous product development. We reserve the right to change specification without prior notice. All products manufactured by ESI Technology Ltd are calibrated using precision calibration equipment, traceable to national measurement standards.



